

© 2023 American Psychological Association ISSN: 0278-6133

Mediation Analysis of Conspiratorial Thinking and Anti-Expert Sentiments on Vaccine Willingness

Angélique M. Blackburn¹, Hyemin Han², Rebekah A. Gelpí³, Sabrina Stöckli^{4, 5}, Alma Jeftić⁶, Brendan Ch'ng⁷,

Karolina Koszałkowska⁸, David Lacko⁹, Taciano L. Milfont¹⁰, Yookyung Lee¹¹,

the COVIDiSTRESS II Consortium, and Sara Vestergren¹²

¹ Department of Psychology and Communication, Texas A&M International University

² Educational Psychology Program, University of Alabama

³ Department of Psychology, University of Toronto

⁴ Department of Consumer Behavior, University of Bern

⁵ Department of Business Administration, University of Zurich

⁶ Peace Research Institute, International Christian University

⁷ Department of Educational Psychology and Counselling, Faculty of Education, University of Malaya

⁸ Faculty of Educational Sciences, Institute of Psychology, University of Lodz

Institute of Psychology, Czech Academy of Sciences

¹⁰ School of Psychology, University of Waikato

¹¹ Educational Psychology, The University of Texas at Austin

¹² School of Psychology, Keele University

Objective: Vaccines are an effective means to reduce the spread of diseases, but they are sometimes met with hesitancy that needs to be understood. **Method:** In this study, we analyzed data from a large, cross-country survey conducted between June and August 2021 in 43 countries (N = 15,740) to investigate the roles of trust in government and science in shaping vaccine attitudes and willingness to be vaccinated. **Results:** Despite significant variability between countries, we found that both forms of institutional trust were associated with a higher willingness to receive a COVID-19 vaccine. Furthermore, we found that conspiratorial thinking and anti-expert sentiments predicted reduced trust in government and science, respectively, and that trust mediated the relationship between these two constructs and ultimate vaccine attitudes. Although most countries displayed similar relationships between conspiratorial thinking and anti-expert sentiments, trust in government and science, and vaccine attitudes, we identified three countries (Brazil, Honduras, and Russia) that demonstrated significantly altered associations between the examined variables in terms of significant random slopes. **Conclusions:** Cross-country differences suggest that local governments' support for COVID-19 prevention policies can influence populations' vaccine attitudes. These findings provide insight for policymakers to develop interventions aiming to increase trust in the institutions involved in the vaccination process.

Angélique M. Blackburn b https://orcid.org/0000-0001-5378-3932 Hyemin Han b https://orcid.org/0000-0001-7181-2565 Rebekah A. Gelpí b https://orcid.org/0000-0001-6899-0520 Sabrina Stöckli b https://orcid.org/0000-0002-8322-2906 Alma Jeftić b https://orcid.org/0000-0002-9285-2061 Brendan Ch'ng b https://orcid.org/0000-0002-8843-625X Karolina Koszałkowska b https://orcid.org/0000-0001-7028-4510 David Lacko b https://orcid.org/0000-0002-2904-8118 Taciano L. Milfont b https://orcid.org/0000-0001-6838-6307 Yookyung Lee b https://orcid.org/0000-0002-1839-1594 Sara Vestergren b https://orcid.org/0000-0003-0514-6749

Angélique M. Blackburn and Hyemin Han equally contributed to this work.

A full list of members appears in the supplementary materials.

This work was supported by the Texas A&M International University (TAMIU) Research Grant, TAMIU Act on Ideas, the TAMIU Advancing Research and Curriculum Initiative awarded by the U.S. Department of Education Developing Hispanic-Serving Institutions Program (Award # P031S190304), the NPO "Systemic Risk Institute" (LX22NPO5101), and the Basic Research Program at HSE University, RF. We thank those who translated, shared, and participated in the survey. We have no competing interests to disclose.

The data analysis was preregistered (https://doi.org/10.17605/OSF.IO/ P47WH). The dataset is available in the Open Science Framework repository: COVIDiSTRESS II Consortium, 2021. COVIDiSTRESS II Global Survey (https://osf.io/36tsd/). RData files are available via OSF (https://osf.io/ yw2qz/). Source code files are available via GitHub (https://github.com/ hyemin-han/COVIDiSTRESS2_Vaccine).

All authors contributed to the study conception, design, and data collection. Project administration was conducted by Angélique M. Blackburn, Hyemin Han, and Sara Vestergren. Formal analyses were performed by Hyemin Han and Sabrina Stöckli. The first draft of the manuscript was written by Angélique M. Blackburn, Hyemin Han, Rebekah Gelpí, Sabrina Stöckli, Alma Jeftić, Brendan Ch'ng, Karolina Koszałkowska, and David Lacko. The manuscript was revised and edited by Taciano L. Milfont, Yookyung Lee, and Sara Vestergren. All authors read and approved the final manuscript.

Correspondence concerning this article should be addressed to Angélique M. Blackburn, Department of Psychology and Communication, Texas A&M International University, 5201 University Boulevard, Laredo, TX 78041, United States. Email: angelique.blackburn@tamiu.edu

BLACKBURN ET AL.

Keywords: anti-expert sentiments, conspiratorial thinking, vaccine hesitancy, trust, government

Supplemental materials: https://doi.org/10.1037/hea0001268.supp

The development of vaccines protecting against the SARS-CoV-2 virus (COVID-19) has been one of the most important tools in the global public health effort to fight the ongoing COVID-19 pandemic. Although the unprecedented speed and scale of the development, testing, and distribution of COVID-19 vaccines has been celebrated as a major accomplishment, the rollout of these vaccines has also been accompanied by significant and increasing hesitation and reluctance to receive the vaccine among many people around the world (Cascini et al., 2021).

Understanding the psychological factors underlying vaccine uptake is critical to maximizing peoples' confidence and trust in vaccines. This is particularly the case in the event of diseases that pose a salient and pressing threat to global health and safety, such as COVID-19, which has spread rapidly throughout the world with devastating consequences, leading to over 6 million deaths within 2 years. Because the COVID-19 pandemic has affected individuals across the globe and vaccines became available along a rapid timeline, circumstances related to the COVID-19 pandemic provide an ideal model for understanding factors that impact vaccine hesitancy and willingness to get vaccinated.

Numerous studies that tested interventions focusing on vaccine hesitancy and willingness have targeted trust in institutions, including the government and the scientific research community (e.g., Geipel et al., 2022; Yousuf et al., 2021). These studies implemented interventions intending to alleviate mistrust in scientific findings on vaccine efficacy and risks (Geipel et al., 2022), or to debunk vaccine misinformation associated with mistrust in governmental efforts to promote vaccination (Yousuf et al., 2021). Hence, a better understanding of psychological mechanisms underlying vaccine attitudes, particularly those associated with trust in institutions, provides useful insights about how to develop effective interventions to promote vaccination.

Psychological Factors Predicting Vaccine Attitudes

Vaccine uptake is critical to reducing the spread of disease, yet vaccine hesitancy is an obstacle faced by public health officials in many countries. Understanding the factors that predict vaccine attitudes can help officials develop targeted mitigation plans. A number of demographic variables have been linked to both general vaccination attitudes and specific attitudes about COVID-19 vaccines; namely, hesitancy is greater among women, younger adults, people with lower socioeconomic status, people with lower education, people without insurance, rural residents, and racial/ethnic minority groups (e.g., Brandt et al., 2021; Nehal et al., 2021; for a systematic review, see Cascini et al., 2021).

Vaccine uptake differences across demographic groups and countries are linked to trust and beliefs about the vaccine. For instance, women are generally less confident in getting vaccinated, which may be, for example, due to vaccine-related conspiracy theories targeting women, e.g., the alleged and unconfirmed risk of post-vaccine infertility (Nehal et al., 2021). Another consistent association seems to emerge between vaccine hesitancy and race or ethnicity. Ethnic and racial minority groups (primarily

Black and African American persons) exhibited greater vaccine hesitancy than White persons in the United States and the United Kingdom (e.g., Brandt et al., 2021; Savoia et al., 2021), and greater hesitancy has also been linked to greater experiences of racial discrimination (Savoia et al., 2021). Given historical and ongoing mistreatment from government and medical institutions, mistrust of government vaccination programs has emerged as a common theme underlying COVID-19 vaccine hesitancy among cultural or ethnic minority groups in the United Kingdom and the United States (e.g., Nguyen et al., 2022). Overall, this research suggests that variability in vaccine hesitancy across demographics and countries are linked to different levels of trust, and that people get trapped "in a self-reinforcing cycle of mistrust" (Hornsey, 2022, p. 217). In particular, the extant literature has identified trust in government and science as important predictors of attitudes toward vaccines.

Trust in Government Predicts Vaccine Attitudes

Prior research has shown that trust in government is linked to diverse compliance behaviors for reducing the spread of COVID-19 (Lieberoth et al., 2021) and vaccine hesitancy (e.g., Lindholt et al., 2021). This phenomenon has been observed during vaccination campaigns for epidemic and childhood diseases before the outbreak of the COVID-19 pandemic across many countries and vaccines (e.g., Miyachi et al., 2020).

Likewise, patterns of low institutional trust have undergirded hesitation to receive the COVID-19 vaccine across the globe. Even before the public availability of these vaccines, hypothetical willingness to take a vaccine across 19 countries was found to be related to trust in government sources of information (Lazarus et al., 2021). As vaccines have become available worldwide, levels of government trust have been identified as a key variable associated with vaccine uptake across Europe, Australia, Asia, and Africa (e.g., Goodwin et al., 2022; McCarthy et al., 2022; Mundagowa et al., 2022). However, these effects are not monolithic, and researchers have investigated whether they depend on the politicization of the vaccine in local contexts (e.g., Rozek et al., 2021).

Trust in Science Predicts Vaccine Attitudes

In addition to trust in government, the success of vaccination campaigns depends on the populations' trust in the scientific process and in the researchers who develop and test vaccines. Low trust and mistrust of science and scientists have been identified as an ongoing concern for the credibility of scientific institutions (e.g., Chayinska et al., 2022; Hamilton et al., 2015), particularly in the medical field (Jaiswal & Halkitis, 2019).

In fact, individuals interpret new information from scientists about preventive and mitigation measures against COVID-19 in the context of existing levels of mistrust in science and scientific institutions. For example, vaccine hesitancy has been linked to low trust in the research and development process and to major concerns over the safety and side effects of potential vaccines (Griffith et al., 2021). Similarly, decreased trust in scientific facts and institutions increased vaccine hesitancy (e.g., Milošević Đorđević et al., 2021), while higher trust in scientists was associated with stronger intentions to get the COVID-19 vaccine (e.g., Thaker, 2021). Furthermore, trust in WHO and health practitioners was linked to lower likelihood of expressing vaccine hesitancy among respondents from 17 countries (Rozek et al., 2021).

Another source of scientific mistrust concerns the historical injustices committed in the name of medical science and research. The prevalence of mistrust among marginalized groups has been linked to this phenomenon. For example, in a content analysis of tweets from Canadian Twitter profiles, Griffith et al. (2021) found that alongside political skepticism, concerns about vaccine safety and lack of knowledge about vaccines, the historical legacy of scientific and medical institutions emerged as a theme underlying discussion of the COVID-19 vaccine. Members of groups historically targeted by scientific and medical research, such as the BIPOC (Black, Indigenous, and people of color) and LGBTO+ (lesbian, gay, bisexual, transgender, queer+) communities, discussed a lack of trust in these institutions. For example, some users referred to the Tuskegee Study-in which treatment for syphilis was deliberately withheld from several hundred Black men in the United States, leading many of them to die from treatable symptoms of the disease-as a reason for their suspicion of the good intentions of medical research (see also Bogart et al., 2021). Considering historical injustices, it is understandable why trust might be low among those who feel marginalized by the system (Hornsey, 2022).

The recent emergence of science itself as a politically contested issue has made trust in science especially critical to the reception of public communication by scientists on issues such as vaccination and climate change (e.g., Hamilton et al., 2015). Although opposition to the COVID-19 vaccination program is mostly associated with right-wing and populist politics, particularly within the United States (Sorell & Butler, 2022), anti-vaccine views extend across the political spectrum (Roberts et al., 2022). For example, Recio-Román et al. (2021) identify anti-vaccination messaging by populist politicians in Europe as a symbol of general opposition to political, intellectual, and media experts, including health professionals. These findings suggest that vaccine skepticism is driven by low trust in science, which has become a political issue advanced through politically biased information and misinformation.

Conspiratorial Thinking and Anti-Expert Sentiments

Another major difficulty that governments and public health institutions have to confront during vaccination campaigns is the presence of conspiracy theories regarding vaccines (Hornsey et al., 2018). Conspiracy beliefs about vaccines have previously been shown to reduce intentions to vaccinate against a hypothetical disease, and parents who believe or cite anti-vaccine conspiracy theories have a lower intent and likelihood to vaccinate their children (e.g., Jolley & Douglas, 2014a). With the emergence of COVID-19, a parallel "misinformation pandemic" has been identified as a contributor to the spread of the disease.

Much of the misinformation about COVID-19 that has flourished is related to the intentions and trustworthiness of scientists, governments, and public health institutions (e.g., Chayinska et al., 2022; Goodwin et al., 2022). For example, the QAnon conspiracy movement originating in the United States falsely argues that vaccines are being used by political and economic elites to implant microchips (Sorell & Butler, 2022).

These conspiracies regarding governments' true intentions behind the implementation of preventive measures have been shown to negatively predict general compliance with preventive guidelines against COVID-19 (Banai et al., 2022). Furthermore, even beliefs in generic conspiracy beliefs-for instance, that there are secret organizations directing governments across the world or misleading the population about what is really happening-have been found to negatively predict compliance with preventive guidelines against COVID-19 (Bruder & Kunert, 2022). In an online survey in the United Kingdom, higher levels of COVID-19 conspiratorial thinking were similarly found to correlate with a decreased willingness toward vaccination as well as with more generic vaccination conspiratory beliefs; the more extreme views held also correlated with the willingness to share these beliefs via social media, proposing a dynamic for their viral spread (Freeman et al., 2022). In terms of the underlying mechanism, a recent study has reported that conspiratorial thinking negatively predicts trust in government and science, and finally, vaccine attitudes and uptake via mediation and path analyses (Capasso et al., 2022). Specifically, it has been found that unvaccinated adults' intention to get vaccinated was predicted by conspiracy beliefs related to vaccines and that vaccine attitudes and trust in institutions strongly mediated this relationship. This finding suggests that exposure to conspiracy beliefs precedes a decrease in trust. Similarly, experimental findings in other domains have shown that exposure to climate science conspiracy theories reduces acceptance of the scientific consensus on climate change, increases uncertainty, and alters one's political and prosocial intentions (Jolley & Douglas, 2014b; van der Linden, 2015). More recent experimental studies have also demonstrated that exposure to conspiracy theories and beliefs is linked to increased cautious trust behaviors and higher levels of distrust in the government (Kim & Cao, 2016; Meuer & Imhoff, 2021).

Recent research has shown that COVID-19 conspiracy beliefs and conspiracy thinking—a predisposition to believe in conspiracy theories—negatively predict peoples' intentions to be vaccinated against COVID-19 even if none of the conspiracy beliefs explicitly refer to the dangers of the vaccines (Bertin et al., 2020). Importantly, the extant literature suggests that trust in specific institutions is associated with conspiracy theories and beliefs about those institutions (e.g., Lewandowsky et al., 2013; Mari et al., 2022). In other words, anti-expert sentiments have been linked to decreased trust in science (e.g., Milošević Đorđević et al., 2021), while conspiracy theories about the government have been associated with decreased trust in government (Einstein & Glick, 2015; Goodwin et al., 2022).

Purpose of the Study

The aim of this research is to explore the factors predicting vaccine attitudes and the willingness to get a COVID-19 vaccine during the early stages of global vaccine administration. Although one previous study examined a similar topic (see Capasso et al., 2022), it did not consider anti-expert sentiments and relied on a relatively small-scale dataset collected from an unvaccinated-only sample from a single country. Such limitations in the previous study warrant additional examination on the topic, which we conduct in the present study.

Drawing from the evidence reviewed in the previous sections, we expect that individuals' favorable vaccine attitudes are positively correlated with their willingness to get a COVID-19 vaccine across countries (H1). We also assume that the negative relationship between conspiratorial thinking and vaccine attitudes is mediated by one's trust in government (H2; see Figure 1), and that the negative relationship between anti-expert sentiments and vaccine attitudes is mediated by one's trust in the scientific research community (H3). Besides these three main hypotheses, we also propose six additional hypotheses related to the direct effects in each mediation model (i.e., H2a–H2c for the conspiracy belief model, H3a–H3c for the anti-expert model). Given the reviewed studies emphasizing cross-country differences in terms of vaccine uptake (e.g., Hornsey, 2022; Nehal et al., 2021), we also expect that the effects in each mediation model will vary across countries (i.e., H2d for the conspiracy belief model, H3d for the anti-expert model).

Method

Transparency and Openness

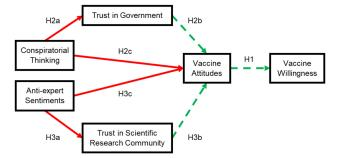
The dataset analyzed in the current study is available in the Open Science Framework repository: COVIDiSTRESS II Consortium, 2021. COVIDiSTRESS II Global Survey. https://osf.io/36tsd/. The first hypothesis was preregistered before data collection in the COVIDiSTRESS II preregistration (https://osf.io/pg3h8). The remaining hypotheses were preregistered after data collection, yet before data analysis (https://doi.org/10.17605/OSF.IO/P47WH). The convenience sampling method is a limitation of the study. All analyses were done in R. Further details about employed tools and packages are available in Online Resource 1 in the online supplemental materials. All relevant source code files are available via GitHub (https://github.com/hyemin-han/COVIDiSTRESS2_Vaccine). Resultant RData files are available via OSF (https://osf.io/yw2qz/). Ethical approval for this study was obtained at the University of Salford (United Kingdom), as well as local ethical approval where required.

Data Collection and Participants

The COVIDiSTRESS II Global Survey, "Living a Year with the Pandemic," was administered in 40 languages and eight dialects from May 28, 2021 to August 29, 2021. Participants from 137 countries participated in this online survey of experiences 1 year into the

Figure 1

Hypothesized Conceptual Model



Note. Line drawing with direct and indirect effects as outlined in the hypotheses. Solid line (H2a, H2c, H3a, H3c) = negative direct effect; Dashed line (H2b, H3b, H1) = positive direct effect. See the online article for the color version of this figure.

COVID-19 pandemic. After data cleaning to include only participants who provided informed consent and passed the attention check, data from 15,740 participants were analyzed. Demographic details regarding these participants have been presented elsewhere (Blackburn et al., 2022) and are available with the open-access dataset https://osf.io/36tsd/). Only participants who completed the scales of interest were included in the analyses below.

Due to the minimal requirements of some used statistical procedures, only responses from language groups where $n \ge 100$ were used for measurement invariance test and measurement alignment, and only responses from countries where $n \ge 30$ were used for multilevel modeling (MLM, Han, 2022). This resulted in a total of 14,600 participants from 43 countries.

Measures

The COVIDiSTRESS II Global Survey included demographic questions, country of residence, and a number of scales. Relevant to our current hypotheses, the survey included the following measures: *Willingness to get vaccinated* (one item), *Vaccine attitudes* (Han, 2022), *Trust in institutions* (Yamada et al., 2021), *Conspiratorial Thinking Scale* (Han et al., 2022; Uscinski et al., 2016, 2020), and *Anti-Expert Sentiment* (Uscinski et al., 2020). Full details about the survey and dataset are described in Blackburn et al. (2022).

Willingness to Get Vaccinated

Participants' willingness to get vaccinated was measured by one item, "How willing are you to get the vaccine if one becomes available to you?" Responses to this item were anchored to a 6-point Likert scale (1 = not willing at all; 6 = very willing). Participants were informed about the focus of the survey, so it was implicit that the item referred to the COVID-19 vaccine.

Vaccine Attitude Question Battery

The Vaccine Attitudes Scale included six items (e.g., "New vaccines are recommended only if they are safe") that were adapted from the Vaccine Attitude Question Battery (VAQB; Han, 2022). Vaccine attitudes were reported on a 6-point Likert scale ($1 = strongly \ dis$ agree; $6 = strongly \ agree$). Low scores indicate negative attitudes, and high scores indicate positive attitudes. The validation study indicated that one of the items (Item 4) should be excluded (Han, 2022). Thus, we employed five out of six items in the present study. The VAQB showed good internal consistency for the full cross-cultural data ($\alpha = .85$).

Trust

Participants were asked to rate how much they trusted institutions on a scale of 0 (*no trust*) to 10 (*complete trust*). Each of the seven items on the scale reflected trust in a specific institution. Two of the seven trust items were independently included in this analysis to reflect Trust in the Scientific Research Community and Trust in Government.

Conspiratorial Thinking Scale

We employed the Conspiratorial Thinking Scale (Han et al., 2022; Uscinski et al., 2016, 2020) to examine participants' conspiratorial

Anti-Expert Sentiment Scale

The Anti-Expert Sentiment Scale (Blackburn et al., 2022; Han et al., 2022) was used to examine participants' sentiments regarding what extent they trust experts' advice during the COVID-19 pandemic. Three items (e.g., "I am more confident in my opinion than other people's facts") were presented to participants. Responses were anchored to a 6-point Likert Scale (1 = *strongly disagree*, 6 = strongly agree). The Anti-Expert Sentiment Scale demonstrated acceptable internal consistency ($\alpha = .73$).

Data Analysis

First, the psychometric properties of scales (especially internal consistency and measurement invariance) were verified. To perform MLM for hypothesis testing across various countries, the (partial) metric invariance needed to be established to conduct meaningful comparisons of factor variances and covariances (Fischer & Karl, 2019). Measurement invariance was tested through multigroup confirmatory factor analysis with traditional criteria for a configural level of invariance (i.e., $RMSEA \le .08$, $SRMR \le .08$, $CFI \ge .90$, TLI \geq .90) and a metric level of invariance (i.e., $\Delta RMSEA < .015$, Δ SRMR < .030, Δ CFI < .01, Δ TLI < .01; Cheung & Rensvold, 2002). In the case that metric invariance was not established, the multigroup measurement alignment (Asparouhov & Muthén, 2014) would be used for the calculation of factor scores. The factor scores used for further analyses were calculated with the adjusted factor scores and intercepts estimated by measurement alignment. Such an approach has been recommended when measurement invariance is not achieved (Byrne & van De Vijver, 2010) because it assures that the scale measures the construct of interest equally across different languages. We considered the alignment process to sufficiently address the problem of non-invariance if at least 75% of noninvariance was absorbed through alignment (Asparouhov & Muthén, 2014). Then, for additional information, we examined brief descriptive statistics of variables of interest and correlation between them.

Regarding the primary analysis, we tested each hypothesis with MLM from both frequentist and Bayesian perspectives to examine whether the evidence supporting the hypothesis and predictors of interest in the model were significant. For Bayesian MLM, we employed the default Cauchy prior, Cauchy (0, 1), for regression analysis and model selection (Rouder & Morey, 2012). To examine which model best predicts a dependent variable (DV) of interest, we compared different models with Bayes factors (BF). The compared models include:

- Model 0 (M0): $DV \sim control variables + random intercepts$ (country)
- Model 1 (M1): DV ~ predictors + control variables + random intercepts
- Model 2 (M2): $DV \sim predictors + control variables + random slopes + random intercepts$

In all cases, demographic variables were added to the models as control variables. For the model comparison, we calculated three BF, including BF₁₀, BF₂₀, and BF₂₁. The three BFs indicate BF of M1 versus M0, M2 versus M0, and M2 versus M1, respectively. When a specific BF value was extremely large to report (e.g., BF \geq 100), we reported the log(BF).

Once the best model was identified, we examined whether the predictors of interest were significant. First, we tested the hypothesized model with both frequentist and Bayesian MLM. Once MLM was completed, we examined whether predictors of interest in the tested model were significant from both frequentist (p < .05) and Bayesian (BF \geq 3) perspectives.

Second, in addition to statistical significance (whether a predictor is significantly non-zero), we also examined the practical significance of predictors of interest (whether a predictor's effect is not trivial) with effect size indicators (Region of Practical Equivalence; Kruschke, 2018). We set the region of equivalence to default (-0.1 to 0.1) which corresponds to negligible effect size. The 89% Highest Density Interval was used. In this process, variables were standardized for better convergence during Bayesian MLM and ease of interpretation. This rather exploratory analysis is reported in Online Resource 1 in the online supplemental materials.

Results

Measurement Invariance Testing

Before testing hypotheses, we examined measurement invariance among the three scales that assume latent factors. However, even the lowest level of invariance, configural measurement invariance, was not achieved for both VAQB (RMSEA = .09, SRMR = .03, CFI = .93, TLI = .86) and Conspiratorial Thinking Scale (RMSEA = .16, SRMR = .04, CFI = .94, TLI = .82). Although the Anti-Expert Sentiment Scale yielded satisfactory fit indices for the configural model (RMSEA = .00, SRMR = .00, CFI = 1.00, TLI = 1.00), its metric invariance was also not established (Δ RMSEA = .09, Δ SRMR = .04, Δ CFI = .06, Δ TLI = .08). These results correspond to what Han (2022) reported in his validation study.

Hence, we used measurement alignment for all three scales. We found that this process absorbed 97% of the non-invariance in factor loadings and 100% of that in intercepts in VAQB; 97% of the non-invariance in factor loadings and 99% of the non-invariance in intercepts in Conspiratorial Thinking Scale; and 86% of the non-invariance in factor loadings and 99% of that in intercepts in Anti-Expert Sentiment Scale. The aforementioned indicators suggest that the extracted factor scores are reliable and suitable for other analyses.

Descriptive Statistics and Correlation Analysis

For additional information, we examined brief descriptive statistics, mean and *SD*, of the tested variables, conspiratorial thinking, anti-expert sentiments, trust in government, trust in the scientific research community, vaccine attitudes, and vaccine willingness. The descriptive statistics are reported in Table S1 in the online supplemental materials. In addition, we also performed correlation analysis among the tested variables. The result is given in Table 1.

Table 1

Bivariate Correlation Between Tested Variables (Pearson Correlation Coefficients)

1	2	3	4	5
.42				
40	18	_		
38	42	.46		
34	46	.30	.58	_
29	37	.22	.47	.68
	40 38 34		$\begin{array}{cccccccccccccccccccccccccccccccccccc$	

Note. All associations reported p < .05 after false discovery rate correction.

Association Between Vaccine Attitudes and Willingness

We started by testing the association between vaccine attitude and willingness to get vaccinated via MLM (H1). Bayesian MLM indicated that M2, the model with random intercepts and slopes, was the best model for our cross-cultural data. The calculated model BFs were: $BF_{10} = infinite$, $BF_{20} = infinite$, and $log(BF_{21}) = 186.73$. When M2 was examined, a Bayesian test of the effect of vaccine attitude indicated that the effect was significantly greater than zero, b = .64, e = .03, 95% CI = [.59, .68], BF = infinite. Frequentist MLM also supported the presence of a large effect of vaccine attitude, t(3.90) = 26.48, p < .001, d = 1.38. Hence, we conclude that H1 was very strongly supported by the evidence. Given that M2 was found to be the best model, the random slopes of vaccine attitude on willingness were deemed to significantly vary across countries from the lowest slope in Russia, b = -.36, 95% Bayesian CI [-.42, -.30], and the highest slope in Japan, b = .23 [.17, .31].

We then tested the hypotheses for each mediation model. For all hypothesis tests, the full MLM results, including all estimated coefficients of all predictors and control variables, are available via the OSF (https://osf.io/gbpzy/).

Association Between Conspiratorial Thinking and Vaccine Attitudes

First, we tested the direct relationship between conspiratorial thinking and trust in government (H2a). Bayesian MLM demonstrated that M2, the model with random intercepts and slopes, was best among all candidate models, $BF_{10} = infinite$, $BF_{20} = infinite$, $log(BF_{21}) = 45.74$. In M2, the negative association between conspiratorial thinking and trust in government was very strongly supported by evidence, b = -.27, e = .03, 95% CI = [-.32, -.22], BF = infinite. The result of frequentist MLM also demonstrated the presence of a medium effect of conspiratorial thinking, t (3.74) = -9.70, p < .001, d = -.62. Second, H2b predicting a positive association between trust in government and vaccine attitude was also very strongly supported by evidence. M2 was found to be the best model, $\log(BF_{10}) = 493.50$, $\log(BF_{20}) = 612.29$, log $(BF_{21}) = 118.87$. When M2 was examined, we found that the predicted positive association was very strongly supported by evidence, b = .25, e = .03, [.20, .30], BF = infinite. Similarly, frequentist MLM also reported the presence of a medium effect of trust in government, t(4.02) = 8.39, p < .001, d = .64. Third, the negative association between conspiratorial thinking and vaccine attitude, H2c, was also very strongly supported by data. M2 was again the best model, $BF_{10} = infinite$, $BF_{20} = infinite$, $log(BF_{21}) = 120.65$. In M2, the negative effect of conspiratorial thinking was very strongly supported by evidence, b = -.30, e = .03, 95% CI = [-.35, -.26], BF = infinite. Frequentist MLM also supported the presence of a medium effect of conspiratorial thinking, t(4.47) = -10.57, p < .001, d = -.74.

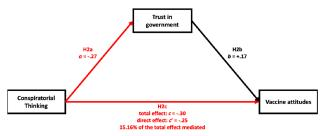
After supporting all hypotheses about the direct relationships between the variables of interest, H2a to H2c, we tested the mediation role of trust in government in the relationship between conspiratorial thinking and vaccine attitude, H2. We compared M0, M1, and M2 and found that M2 was again the best model: $BF_{10} = infinite$, $BF_{20} = infinite$, $log(BF_{21}) = 204.83$ (see Figure 2 for the model). The estimated direct effect was -.25 (95% CI [-.30, -.20]), the indirect effect was -.05 [-.06, -.03], the mediator effect was .17 [.12, .22], and the total effect was -.30 [-.35, -.24]. A total of 15.16% [10.10, 20.21] of the total effect was mediated. Thus, we conclude that H2 was supported, as the relationship between conspiratorial thinking and vaccine attitude was partially mediated by trust in government. H2d was also supported by evidence given that M2, the model including random slopes, was the best-fitting model, indicating that the mediation model varied across countries. In the case of the random slopes of conspiratorial thinking, the slopes varied from the lowest in the Czech Republic, b = -.29, 95% Bayesian CI [-.39, -.19], and the highest in Honduras, b = .29[.14, .43]. Similarly, the random slopes of trust in government significantly varied from the lowest in Brazil, b = -.22 [-.33, -.12], and the highest in Italy, b = .21 [.10, .32].

Association Between Anti-Expert Sentiments and Vaccine Attitudes

First, we examined whether anti-expert sentiments negatively predicted trust in the scientific research community (H3a). Bayesian MLM indicated that M2 was best among candidate models, $BF_{10} = infinite$, $BF_{20} = infinite$, $log(BF_{21}) = 59.68$. The negative effect of anti-expert sentiments was very strongly supported by evidence, b = -.34, e = .03, 95% CI = [-.38, -.30], BF = infinite. Frequentist MLM also supported the presence of a medium effect of anti-expert sentiments, t(4.44) = -13.71, p < .001, d = -.69. Second, the positive association between trust in science and vaccine attitude (H3b) was also very strongly supported by evidence. M2 was found to be the best model, $BF_{10} = infinite$, $BF_{20} = infinite$, log $(BF_{21}) = 151.90$. The positive effect of trust in science was very strongly supported by both Bayesian MLM (b = .43, e = .03[.38, .48], BF = infinite) and Frequentist MLM, t(3.80) = 13.83,

Figure 2

Result of H2 Mediation Analysis (Conspiratorial Thinking \rightarrow Trust in Government \rightarrow Vaccine Attitudes)



Note. See the online article for the color version of this figure.

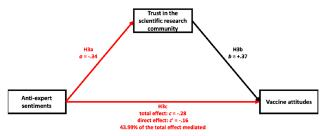
p < .001, d = 1.11. Third, the negative relationship between antiexpert sentiments and vaccine attitude (H3c) was also tested. Among candidate models, M2 was the best model, BF₁₀ = infinite, BF₂₀ = infinite, log(BF₂₁) = 73.65. The negative relationship between anti-expert sentiments and vaccine attitude was very strongly supported by evidence: Bayesian MLM (b = -.29, e = .03 [-.33, -.24], BF = infinite), and frequentist MLM, t (4.32) = -11.68, p < .001, d = -.71.

We then tested H3, the mediation effect of trust in science in the relationship between anti-expert sentiments and vaccine attitude. Again, M2 was found to be the best model, $BF_{10} = infinite$, $BF_{20} = infinite$, $log(BF_{21}) = 166.43$. When M2 was tested, we found that the relationship was partially mediated by trust in science (see Figure 3 for the model). The estimated direct effect was -.16(95% CI [-.19, -.12]), the indirect effect was -.12 [-.15, -.10], the mediator effect was .37 [.31, .43], and the total effect was -.28 [-.32, -.24]. Results indicated that 43.99% [35.78, 52.21] of the total effect was mediated by trust in science. Hence, H3 was supported. Furthermore, H3d was also very strongly supported by evidence as M2, including random slopes, was the best model, indicating that the mediation model varied across countries. In the case of the random slopes of anti-expert sentiments, the random slopes varied from the lowest in Norway, b = -.16, 95% Bayesian CI [-.26, -.06], and the highest in Honduras, b = .08 [-.02, .20]. Similarly, the random slopes of trust in science significantly varied from the lowest in Bolivia, b = -.23 [-.30, -.10], and the highest in Other, b = .30 [.06, .54]; Estonia among countries, b = .21 [.08, .34].

Complementing these results, we conducted additional, nonpreregistered analyses examining whether vaccine attitude mediated the relationship between trust (including both trust in government and science) and vaccine willingness as visually depicted in Figure 1. Similar to the previous mediation analyses, M2 was the best model, $BF_{10} =$ infinite, $BF_{20} =$ infinite, $log(BF_{21}) = 336.22$, and confirmed a partial mediation. When trust in government was the variable of interest, the estimated direct effect was .02 (95% CI [-.00, .05]), the indirect effect was .04 [.02, .07], the mediator effect was .58 [.53, .63], and the total effect was .07 [.03, .10]. Results indicated that 64.25% [27.40, 101.10] of the total effect in the relationship between trust in government and willingness was mediated by vaccine attitude. A similar trend was found when trust in the scientific research community was the variable of interest. The estimated direct effect was .08 [.06, .11], the indirect effect was

Figure 3

Result of H3 Mediation Analysis (Anti-Expert Sentiments \rightarrow Trust in the Scientific Research Community \rightarrow Vaccine Attitudes)



Note. See the online article for the color version of this figure.

.22 [.19, .26], the mediator effect was .58 [.53, .63], and the total effect was .31 [.27, .35]. In this relationship, 72.68% [65.29, 80.08] was mediated by vaccine attitude. In short, the relationship between trust in government and science and vaccine willingness was partially mediated by vaccine attitude.

Exploratory Analysis: Testing a Multiple Mediation Model With Multiple Simultaneous Pathways

We conducted additional exploratory analysis on whether there would be multiple, simultaneous pathways between conspiratorial thinking, anti-expert sentiments, trust in government and science, and vaccine attitudes. In our preregistration, we hypothesized that there would be two simple, separate pathways, conspiratorial thinking \rightarrow trust in government \rightarrow vaccine attitudes and anti-expert sentiments \rightarrow trust in the scientific research community \rightarrow vaccine attitudes. However, there may be components of people's trust in government and in the scientific research community that are better captured by elements from the "opposing" pathway. For example, anti-expert attitudes can encompass negative attitudes toward politicians (Attwell et al., 2021) and many conspiracies involve scientific or medical experts, such as vaccine developers (Rutjens et al., 2021). Thus, it is quite possible that both anti-expert sentiments and conspiratorial thinking could jointly predict both trust in government and trust in the scientific research community. To test this possibility, we consider whether including these additional predictors in both paths is better supported by the observed data than our simpler model.

To examine this possibility, we conducted additional exploratory Bayesian mediation analyses. First, we created a simple model (Ms), which only assumed the aforementioned single pathways. Second, we also created a complex model, a multiple mediation model (Mc). In this model, trust in government would be predicted not only by conspiratorial thinking but also by anti-expert sentiments. In the same manner, we also hypothesized that trust in the scientific community would be predicted by both anti-expert sentiments and conspiratorial thinking. Then, these two mediation models were compared with a model BF, BFsc. The resultant log(BFsc) = -236.87 suggests that Mc, the complex model assuming multiple, simultaneous pathways, was significantly better supported by data compared with Ms, the simpler model that we initially hypothesized in the preregistration. The full path models, Ms and Mc, are reported in Figures S1 and S2 in the online supplemental materials, respectively.

Discussion

Vaccines are an important scientific advancement that have prevented death and improved the lives of millions of individuals worldwide. However, vaccine hesitancy is a frequent issue governments and health officials must manage. The extant literature has identified many demographic and psychological factors that contribute to vaccine hesitancy, including levels of trust in the government and the scientific community (e.g., Cascini et al., 2021; Goodwin et al., 2022; Hornsey et al., 2018; McCarthy et al., 2022; Mundagowa et al., 2022). Here we report the findings of a large cross-country study (k = 43; N = 15,740) investigating the roles of trust in government and science in shaping attitudes toward vaccines. All preregistered hypotheses, H1–H3d were supported. All hypothesized

associations were found to be significant with all reported effect sizes ranging from medium (H2a, H2b, H2c, H3a, H3c) to large (H1, H3b), and their directions were as predicted at the global level. Bayesian mediation analysis with random slopes identified that the effects were significantly variable across countries for both H2d and H3d, and that BF were found to be greatest when the models included random slopes.

We explored each country's random slope with the H2 and H3 models. In almost all countries, the random slopes of conspiratorial thinking predicting vaccine attitudes were negative, and those of trust in government were positive. In most countries, the random slopes of anti-expert sentiments predicting vaccine attitudes were negative, and the random slopes of trust in science were positive. Our results are thus consistent with similar large-scale studies showing that vaccine hesitancy is linked to conspiratorial thinking, trust in scientists, government, and national health authorities (e.g., Lindholt et al., 2021). We discuss exceptions to this pattern in further detail below.

Vaccine Attitudes and Vaccine Willingness

As expected, general vaccine attitudes were positively correlated with the willingness to get a COVID-19 vaccine across countries. We used willingness to get vaccinated as the best proxy for behavior or planned behavior using self-report during a time when the COVID-19 vaccine was not yet available to all. This indicates that vaccine attitudes reflect intended behaviors related to vaccine uptake, and therefore may be a valid measure to predict actual vaccination behavior (e.g., Kessels et al., 2012). This finding also contributes to a growing body of literature using this dataset to validate the VAQB, previously in terms of reliability and now in terms of convergent validity (Blackburn et al., 2022; Han, 2022; Han et al., 2022). Additionally, we found significant variances in the random slopes across different countries as indicated in Table S2 in the online supplemental materials.

Despite the general pattern at the population level, we also discovered that there was significant variability in the slopes across countries. We found that a random slope in Russia demonstrated an unexpected pattern, which was contrary to the general pattern observed at the global level. Additional exploratory Bayesian analysis indicated that the random slope of vaccine attitudes in Russia was negative, and the effect size was not negligible (see Online Resource 1 and Table S2 in the online supplemental materials). This may reflect the low levels of vaccine acceptance in Russia and the difficulties Russia has faced with vaccine refusal (Roshchina et al., 2022). At the time of data collection in Russia, less than 11.3% of Russian residents had begun vaccination, despite higher percentages in many other countries in this study and the early domestic release of the vaccine at the beginning of 2021 in Russia.

It should also be noted that the survey was administered earlier in the Russian Federation than in other countries due to changes in national policies related to research ethics. In May 2021, the COVID-19 vaccines were relatively new, and vaccine hesitancy tends to be higher with novel vaccines (Dubé et al., 2014). In fact, vaccine rates in Russia jumped from approximately 11.3%–29% between the date that data collection in Russia was halted and the date the survey closed (Mathieu et al., 2021). Thus, this difference may reflect a difference in the COVID-19 vaccine timeline and perhaps a difference in vaccine brand availability over time; when the vaccines were newer, even individuals with favorable attitudes may have preferred to wait before receiving the vaccine.

Trust Predicts Vaccine Attitudes and Willingness

Our findings also highlight the important role of trust in reducing vaccine hesitancy, confirming prior findings (e.g., Goodwin et al., 2022; Lazarus et al., 2021; McCarthy et al., 2022; Mundagowa et al., 2022; Rozek et al., 2021). Trust in government and trust in the scientific research community were not only associated with favorable attitudes to vaccines, but both also had a significant indirect relationship with vaccine willingness through vaccine attitudes. Beyond these indirect associations on vaccine willingness via vaccine attitude for both institutional trust measures, trust in the scientific community also had a direct association with vaccine willingness. These findings confirm the important role of trust, especially in science, in reducing vaccine hesitancy given its associations with favorable general attitudes toward vaccines as well as willingness to get a COVID-19 vaccine.

Trust in Government Mediates the Link Between Conspiratorial Thinking and Vaccine Attitudes

As predicted, conspiratorial thinking is negatively related to both trust in government and vaccine attitudes. Notably, the negative relationship between conspiratorial thinking and vaccine attitudes is mediated by trust in one's government. Lower levels of trust in government help explain the negative association between conspiratorial thinking and unfavorable vaccine attitudes. In general, these findings are in line with and expand what has been reported by Capasso et al. (2022), which only included conspiratorial thinking in its mediation model and examined a small-scale single-country dataset collected only from unvaccinated participants.

We explored each individual country's slope with the H2 model. In almost all countries, vaccine attitudes were negatively associated with conspiratorial thinking and positively associated with trust in government. The exceptions were Honduras in the case of conspiratorial thinking and Brazil in the case of trust in government. However, there was significant variability in the size of the slopes across countries. We found interesting patterns from the examined random slopes from exploratory Bayesian analysis (see Online Resource 1, Supplemental Methods, and Tables S3 and S4 in the online supplemental materials). The random slope of conspiratorial thinking in Honduras was greater than zero, and its effect was not negligible. Furthermore, the random slope of trust in the government was negative and significant in Brazil.

One possibility for these differences across countries is that some countries were actively promoting and disseminating vaccines while others had countervailing pressures. For instance, some governments demonstrated vaccine-skeptical policies or beliefs, and this may have led to conspiracies about restrictions of vaccines instead of (or in addition to) conspiracies about enforcing vaccine uptake that may change the local dynamic. For example, in the context of this study, the Brazilian president's low trust in the vaccine has affected the degree of hesitancy in Brazil (Paschoalotto et al., 2021). Those placing their trust in the Brazilian government at the time this survey was collected may therefore have been influenced by or attracted to its vaccine-skeptical policies. This may explain

why the relationship between trust in the government and vaccine attitudes in Brazil was the opposite of that in other countries.

Another related possibility for different slopes is that the relationship between conspiratorial thinking, government trust, and vaccine attitudes may have been influenced by different vaccine availability across countries. In other words, in some countries, conspiracies might be about lack of access to vaccines rather than government pressure, incentives, and enforcement policies to take the vaccine. This might reduce the size of the relationship or reverse it depending on the prevalence of such conspiracies. At the time that this survey was administered (June–August 2021), vaccine availability differed greatly across countries (Mathieu et al., 2021). Future studies using available data from the COVIDiSTRESS II Global Survey (Blackburn et al., 2022) could examine such country-level moderations.

There has also been speculation about the political intent of vaccine donations from China in Honduras, Brazil, and other Latin American countries under the guise of "vaccine diplomacy" in exchange for increased economic and political presence in the region (Runde, 2021). China used both donations and purchases to expand its power over the low- and middle-income countries, and to promote and strengthen anti-U.S. allied networks (Vadlamannati et al., 2022). While China positioned itself as a vaccine donor for these critically impacted countries, the lower efficacy rates of the Chinese vaccines could have created doubt or hesitancy among the public to receive these vaccines. Thus, China's donations might have moderated the relationships between the examined variables in certain countries (e.g., Brazil and Honduras) where vaccine distribution was linked to political pressure from China. This suggests that vaccine attitudes and ultimate willingness to take the vaccine are predicted not only by preexisting individual beliefs and government trust but may also be predicted by politicization and foreign policy, as well as contextual factors.

Such politicization may have exacerbated conspiratorial thinking in the case of Honduras. Allegations of corruption and illegal activities carried out on behalf of the President and his brother have been leveled against the government of Honduras, which may have increased conspiratorial thinking regarding corruption related to the COVID-19 vaccine administration (Oxford Analytica, 2020). Further research should be conducted to determine the role of vaccine availability in the relationship between conspiratorial thinking, government trust, and vaccine attitudes.

Trust in Scientific Research Community Mediates the Link Between Anti-Expert Sentiments and Vaccine Attitudes

As predicted, anti-expert sentiments are negatively related to both trust in the scientific research community and vaccine attitudes. More importantly, the negative relationship between anti-expert sentiments and vaccine attitudes is mediated by one's trust in the scientific research community. Lower levels of trust in the scientific community help explain the negative association between one's anti-expert sentiments and one's vaccine attitudes. The effects of anti-expert sentiments and trust in scientific communities on vaccine attitudes were consistent across countries in this study. In addition to these general patterns, we also found significant variability in the associations in certain countries. One interesting pattern observed from exploratory Bayesian analysis was the negative random slope of trust in science in Honduras (see Online Resource 1, Supplemental Methods, and Tables S5 and S6 in the online supplemental materials). The effect size of this negative random slope was not negligible; thus, those with greater trust in science in Honduras had more negative attitudes toward the COVID-19 vaccine.

Overall, Honduras exhibited an atypical pattern of results both with regard to trust in science and conspiratorial thinking. One possibility is that Honduras's ability to respond to the COVID-19 pandemic was hindered by the presence of existing disease outbreaks in the country. Honduras has a long history of dealing with the dengue and dengue hemorrhagic fever epidemic, which affected 71,216 people in 2019 (Eichengreen et al., 2021). Previous experience living through an epidemic has been shown to decrease trust in science and negatively impact vaccine attitudes (Eichengreen et al., 2021). In addition, the nation experienced two Category 4 hurricanes during the first year of the pandemic. That led to a sharp gross domestic product decline of 9%, while income and employment sank, with about 400,000 people losing their jobs in 2020 (The World Bank, 2022).

Hence, another epidemic and two natural disasters coinciding with the COVID-19 pandemic may have complicated the pandemic experience in the country. Consistent with this possibility, Honduras was one of the countries in the current study with the lowest vaccination rates at the time of the study (3.2%–26.8% from the beginning to the end of the data collection period; Mathieu et al., 2021).

One additional point to note is that when the multiple mediation model assuming multiple, simultaneous associations between conspiratorial thinking, anti-expert sentiments, trust in the scientific research community, and trust in government was examined, it was better supported by data compared with the original simple mediation model that we hypothesized. Due to the conceptual simplicity, we initially hypothesized such a single mediation model. However, in reality, both trust variables might be better predicted by both conspiratorial thinking and anti-expert sentiments, not only one of them. In fact, the previous validation study demonstrated that both conspiratorial thinking and anti-expert sentiments are negatively associated with trust in general, which are also correlated with each other (Han et al., 2022).

Limitations and Future Directions

Although we reported significant findings that can contribute to the field in the present study, several limitations warrant future studies. First, although we collected a large-scale dataset across the globe, the cross-sectional nature of the data limits the interpretability and validity of the findings, particularly those associated with potential biases from mediation analyses (Maxwell et al., 2011). Of course, models with reversed arrows might be tested to examine alternative path models. However, when the models are in the same equivalence class, which originates from a cross-sectional dataset, it becomes impossible to examine which model is superior to others (Thoemmes, 2015). Thus, to be able to examine causality better, future studies may need to analyze multiple time-point or longitudinal data. Of course, the necessity of further longitudinal studies does not completely nullify the implications of our study. As Grosz et al. (2020) proposed, findings from our cross-sectional mediation analyses would still be able to provide insights about how to set pathways and conduct causal inferences to future longitudinal studies.

Second, in order to maximize the global reach of our study across a large number of countries, we relied on a snowball sampling method. As a result, the sample we obtained is not representative of the respective national populations. Although there is variability between countries, the direction of the relationship between antiexpert sentiments and trust in scientific communities on vaccine attitudes was consistent in most cases. This indicates that the relationship between these factors is fairly robust across countries, but their strength may be influenced by other factors. Therefore, future studies might benefit from relying on more nationally representative samples as well as controlling for various country-level variables.

Third, we could not completely rule out the possibility that the significant random slopes might be attributable to the differences in the mean values or variances in the predictors across different countries. For instance, we can assume that when a mean value of a predictor is extremely high or the variance in the predictor is extremely small in a specific country, then the association between the predictor and the DV is likely to be weaker than that in other countries. Thus, we examined whether the mean or variance was significantly associated with the effect size of the predictor. In general, the mean was not found to be significant, but the variance was significant. As predicted, the smaller variance in the predictor resulted in its smaller effect size. However, the significance of the predictor in the regression model was significant in both countries with small as well as large predictor variance, so this issue might not be severe enough to threaten the credibility of our findings in general (see the Supplemental Note in the online supplemental materials for further details).

Conclusion

In conclusion, we analyzed factors related to vaccine willingness in 43 countries during the early stages of global COVID-19 vaccine administration between June and August 2021. We found further supporting evidence validating the VAQB, as scores regarding vaccine attitudes were positively related to vaccine willingness. We also showed that in nearly all countries, the negative relationship between conspiracy beliefs and vaccine attitudes is mediated by trust in one's government. Differences between countries may reflect differences in vaccine availability across countries or differences in vaccine enforcement and countervailing pressures. Finally, we found that the negative relationship between anti-expert sentiments and vaccine attitudes is mediated by one's trust in the scientific research community in all countries analyzed.

The fact that almost all countries showed the same directional relationship between the associations between anti-expert sentiment, trust in science, and vaccine attitudes, as well as the associations between conspiratorial thinking, trust in government, and vaccine attitudes at the global level, suggests that these relationships are widely shared. However, in several countries, such as Russia, Brazil, and Honduras, we found random slopes that significantly contradicted the general trends with nontrivial effect sizes. Such observations from the random slopes may suggest that local factors regarding beliefs about scientific experts or governments' support for COVID-19 prevention policies can influence populations' vaccine attitudes and, ultimately, their vaccine behavior. A better understanding of both the psychological processes involved in vaccine willingness and the local conditions that differ between countries will provide insights for national and international researchers and policymakers to develop future interventions aiming to increase trust in the institutions involved in the vaccination process.

References

- Asparouhov, T., & Muthén, B. (2014). Multiple-group factor analysis alignment. *Structural Equation Modeling: A Multidisciplinary Journal*, 21(4), 495–508. https://doi.org/10.1080/10705511.2014.919210
- Attwell, K., Harper, T., Rizzi, M., Taylor, J., Casigliani, V., Quattrone, F., & Lopalco, P. (2021). Inaction, under-reaction action and incapacity: Communication breakdown in Italy's vaccination governance. *Policy Sciences*, 54(3), 457–475. https://doi.org/10.1007/s11077-021-09427-1
- Banai, I. P., Banai, B., & Mikloušić, I. (2022). Beliefs in COVID-19 conspiracy theories predict lower level of compliance with the preventive measures both directly and indirectly by lowering trust in government medical officials. *Current Psychology*, 41(10), 7448–7458. https:// doi.org/10.1007/s12144-021-01898-y
- Bertin, P., Nera, K., & Delouvee, S. (2020). Conspiracy beliefs, rejection of vaccination, and support for hydroxychloroquine: A conceptual replication-extension in the COVID-19 pandemic context. *Frontiers in Psychology*, 11, Article 565128. https://doi.org/10.3389/fpsyg.2020 .565128
- Blackburn, A. M., Vestergren, S., & the COVIDISTRESS II Consortium. (2022). COVIDISTRESS diverse dataset on psychological and behavioural outcomes one year into the COVID-19 pandemic. *Scientific Data*, 9(1), Article 331. https://doi.org/10.1038/s41597-022-01383-6
- Bogart, L. M., Dong, L., Gandhi, P., Ryan, S., Smith, T. L., Klein, D. J., Fuller, L.-A., & Ojikutu, B. O. (2021). What contributes to COVID-19 vaccine hesitancy in black communities, and how can it be addressed? *RAND Corporation*. https://www.rand.org/pubs/research_reports/ RRA1110-1.html
- Brandt, E. J., Rosenberg, J., Waselewski, M. E., Amaro, X., Wasag, J., & Chang, T. (2021). National study of youth opinions on vaccination for COVID-19 in the U.S. *Journal of Adolescent Health*, 68(5), 869–872. https://doi.org/10.1016/j.jadohealth.2021.02.013
- Bruder, M., & Kunert, L. (2022). The conspiracy hoax? Testing key hypotheses about the correlates of generic beliefs in conspiracy theories during the COVID-19 pandemic. *International Journal of Psychology*, 57(1), 43–48. https://doi.org/10.1002/ijop.12769
- Byrne, B. M., & van De Vijver, F. J. R. (2010). Testing for measurement and structural equivalence in large-scale cross-cultural studies: Addressing the issue of nonequivalence. *International Journal of Testing*, 10(2), 107–132. https://doi.org/10.1080/15305051003637306
- Capasso, M., Caso, D., & Zimet, G. D. (2022). The mediating roles of attitude toward COVID-19 vaccination, trust in Science and trust in Government in the relationship between anti-vaccine conspiracy beliefs and vaccination intention. *Frontiers in Psychology*, 13, Article 936917. https://doi.org/10.3389/fpsyg.2022.936917
- Cascini, F., Pantovic, A., Al-Ajlouni, Y., Failla, G., & Ricciardi, W. (2021). Attitudes, acceptance and hesitancy among the general population worldwide to receive the COVID-19 vaccines and their contributing factors: A systematic review. *EClinicalMedicine*, 40, Article 101113. https:// doi.org/10.1016/j.eclinm.2021.101113
- Chayinska, M., Ulug?, Ö. M., Ayanian, A., Gratzel, J., Brik, T., Kende, A., & McGarty, C. (2022). Coronavirus conspiracy beliefs, distrust of science, and risk misperceptions predict risky public health behaviours: Evidence from Germany, Turkey, and Ukraine. *Group Processes & Intergroup Relations*, 25(6), 1616–1634. https://doi.org/10.1177/1368430220978278
- Cheung, G. W., & Rensvold, R. B. (2002). Evaluating goodness-of-fit indexes for testing measurement invariance. *Structural Equation Modeling: A Multidisciplinary Journal*, 9(2), 233–255. https://doi.org/ 10.1207/S15328007SEM0902_5

- Dubé, E., Gagnon, D., Nickels, E., Jeram, S., & Schuster, M. (2014). Mapping vaccine hesitancy—Country-specific characteristics of a global phenomenon. *Vaccine*, 32(49), 6649–6654. https://doi.org/10.1016/j .vaccine.2014.09.039
- Eichengreen, B., Aksoy, C. G., & Saka, O. (2021). Revenge of the experts: Will COVID-19 renew or diminish public trust in science? *Journal of Public Economics*, 193, Article 104343. https://doi.org/10.1016/j .jpubeco.2020.104343
- Einstein, K. L., & Glick, D. M. (2015). Do I think BLS data are BS? The consequences of conspiracy theories. *Political Behavior*, 37(3), 679–701. https://doi.org/10.1007/s11109-014-9287-z
- Fischer, R., & Karl, J. A. (2019). A primer to (cross-cultural) multi-group invariance testing possibilities in R. *Frontiers in Psychology*, 10, Article 1507. https://doi.org/10.3389/fpsyg.2019.01507
- Freeman, D., Waite, F., Rosebrock, L., Petit, A., Causier, C., East, A., Jenner, L., Teale, A.-L., Carr, L., Mulhall, S., Bold, E., & Lambe, S. (2022). Coronavirus conspiracy beliefs, mistrust, and compliance with government guidelines in England. *Psychological Medicine*, 52(2), 251–263. https:// doi.org/10.1017/S0033291720001890
- Geipel, J., Grant, L. H., & Keysar, B. (2022). Use of a language intervention to reduce vaccine hesitancy. *Scientific Reports*, 12(1), Article 253. https:// doi.org/10.1038/s41598-021-04249-w
- Goodwin, R., Ben-Ezra, M., Takahashi, M., Luu, L.-A. N., Borsfay, K., Kovács, M., Hou, W. K., Hamama-Raz, Y., & Levin, Y. (2022). Psychological factors underpinning vaccine willingness in Israel, Japan and Hungary. *Scientific Reports*, 12(1), Article 439. https://doi.org/10 .1038/s41598-021-03986-2
- Griffith, J., Marani, H., & Monkman, H. (2021). COVID-19 vaccine hesitancy in Canada: Content analysis of tweets using the theoretical domains framework. *Journal of Medical Internet Research*, 23(4), Article e26874. https://doi.org/10.2196/26874
- Grosz, M. P., Rohrer, J. M., & Thoemmes, F. (2020). The taboo against explicit causal inference in nonexperimental psychology. *Perspectives* on *Psychological Science*, 15(5), 1243–1255. https://doi.org/10.1177/ 1745691620921521
- Hamilton, L. C., Hartter, J., & Saito, K. (2015). Trust in scientists on climate change and vaccines. SAGE Open, 5(3), Article 215824401560275. https://doi.org/10.1177/2158244015602752
- Han, H. (2022). Testing the validity of the modified Vaccine Attitude Question Battery across 22 languages with a large-scale international survey dataset: Within the context of COVID-19 vaccination. *Human Vaccines & Immunotherapeutics*, 18(1), Article 2024066. https:// doi.org/10.1080/21645515.2021.2024066
- Han, H., Blackburn, A. M., Jeftic, A., Tran, T., Stoeckli, S., & Vestergren, S. (2022). Validity testing of the conspiratorial thinking and anti-expert sentiment scales during the COVID-19 pandemic across 24 languages from a large-scale global dataset. *Epidemiology and Infection*, 150, Article e167. https://doi.org/10.1017/S0950268822001443
- Hornsey, M. J. (2022). Reasons why people may refuse COVID-19 vaccination (and what can be done about it). World Psychiatry, 21(2), 217–218. https://doi.org/10.1002/wps.20990
- Hornsey, M. J., Harris, E. A., & Fielding, K. S. (2018). The psychological roots of anti-vaccination attitudes: A 24-nation investigation. *Health Psychology*, 37(4), 307–315. https://doi.org/10.1037/hea0000586
- Jaiswal, J., & Halkitis, P. N. (2019). Towards a more inclusive and dynamic understanding of medical mistrust informed by science. *Behavioral Medicine*, 45(2), 79–85. https://doi.org/10.1080/08964289.2019.1619511
- Jolley, D., & Douglas, K. M. (2014a). The effects of anti-vaccine conspiracy theories on vaccination intentions. *PLoS ONE*, 9(2), Article e89177. https://doi.org/10.1371/journal.pone.0089177
- Jolley, D., & Douglas, K. M. (2014b). The social consequences of conspiracism: Exposure to conspiracy theories decreases intentions to engage in politics and to reduce one's Carbon footprint. *British Journal of Psychology*, 105(1), 35–56. https://doi.org/10.1111/bjop.12018

- Kessels, S. J., Marshall, H. S., Watson, M., Braunack-Mayer, A. J., Reuzel, R., & Tooher, R. L. (2012). Factors associated with HPV vaccine uptake in teenage girls: A systematic review. *Vaccine*, 30(24), 3546–3556. https:// doi.org/10.1016/j.vaccine.2012.03.063
- Kim, M., & Cao, X. (2016). The impact of exposure to media messages promoting government conspiracy theories on distrust in the government: Evidence from a two-stage randomized experiment. *International Journal of Communication*, 10, 3808–3827. https://ijoc.org/index.php/ ijoc/article/view/5127
- Kruschke, J. K. (2018). Rejecting or accepting parameter values in Bayesian estimation. Advances in Methods and Practices in Psychological Science, 1(2), 270–280. https://doi.org/10.1177/2515245918771304
- Lazarus, J. V., Ratzan, S. C., Palayew, A., Gostin, L. O., Larson, H. J., Rabin, K., Kimball, S., & El-Mohandes, A. (2021). A global survey of potential acceptance of a COVID-19 vaccine. *Nature Medicine*, 27(2), 225–228. https://doi.org/10.1038/s41591-020-1124-9
- Lewandowsky, S., Gignac, G. E., & Oberauer, K. (2013). The role of conspiracist ideation and worldviews in predicting rejection of science. *PLoS ONE*, 8(10), Article e75637. https://doi.org/10.1371/journal.pone .0075637
- Lieberoth, A., Lin, S.-Y., Stöckli, S., Han, H., Kowal, M., Gelpi, R., Chrona, S., Tran, T. P., Jeftić, A., Rasmussen, J., Cakal, H., Milfont, T. L., Yamada, Y., Rasmussen, J., Amin, R., Debove, S., Gelpí, R., Flis, I., Sahin, H. & Dubrov, D. (2021). Stress and worry in the 2020 coronavirus pandemic: Relationships to trust and compliance with preventive measures across 48 countries in the COVIDiSTRESS Global Survey. *Royal Society Open Science*, 8(2), Article 200589. https://doi.org/10.1098/rsos.200589
- Lindholt, M. F., Jørgensen, F., Bor, A., & Petersen, M. B. (2021). Public acceptance of COVID-19 vaccines: Cross-national evidence on levels and individual-level predictors using observational data. *BMJ Open*, 11(6), Article e048172. https://doi.org/10.1136/bmjopen-2020-048172
- Mari, S., Gil de Zúñiga, H., Suerdem, A., Hanke, K., Brown, G., Vilar, R., Boer, D., & Bilewicz, M. (2022). Conspiracy theories and institutional trust: Examining the role of uncertainty avoidance and active social media use. *Political Psychology*, 43(2), 277–296. https://doi.org/10 .1111/pops.12754
- Mathieu, E., Ritchie, H., Ortiz-Ospina, E., Roser, M., Hasell, J., Appel, C., Giattino, C., & Rodés-Guirao, L. (2021). A global database of COVID-19 vaccinations. *Nature Human Behaviour*, 5(7), 947–953. https://doi.org/10.1038/s41562-021-01122-8
- Maxwell, S. E., Cole, D. A., & Mitchell, M. A. (2011). Bias in cross-sectional analyses of longitudinal mediation: Partial and complete mediation under an autoregressive model. *Multivariate Behavioral Research*, 46(5), 816– 841. https://doi.org/10.1080/00273171.2011.606716
- McCarthy, M., Murphy, K., Sargeant, E., & Williamson, H. (2022). Examining the relationship between conspiracy theories and COVID-19 vaccine hesitancy: A mediating role for perceived health threats, trust, and anomie? *Analyses of Social Issues and Public Policy*, 22(1), 106– 129. https://doi.org/10.1111/asap.12291
- Meuer, M., & Imhoff, R. (2021). Believing in hidden plots is associated with decreased behavioral trust: Conspiracy belief as greater sensitivity to social threat or insensitivity towards its absence? *Journal of Experimental Social Psychology*, 93, Article 104081. https://doi.org/10.1016/j.jesp.2020 .104081
- Milošević Đorđević, J., Mari, S., Vdović, M., & Milošević, A. (2021). Links between conspiracy beliefs, vaccine knowledge, and trust: Anti-vaccine behavior of Serbian adults. *Social Science & Medicine*, 277, Article 113930. https://doi.org/10.1016/j.socscimed.2021.113930
- Miyachi, T., Takita, M., Senoo, Y., & Yamamoto, K. (2020). Lower trust in national government links to no history of vaccination. *The Lancet*, 395(10217), 31–32. https://doi.org/10.1016/S0140-6736(19)32686-8
- Mundagowa, P. T., Tozivepi, S. N., Chiyaka, E. T., Mukora-Mutseyekwa, F., & Makurumidze, R. (2022). Assessment of COVID-19 vaccine hesitancy

among Zimbabweans: A rapid national survey. *PLoS ONE*, *17*(4), Article e0266724. https://doi.org/10.1371/journal.pone.0266724

- Nehal, K. R., Steendam, L. M., Campos Ponce, M., van der Hoeven, M., & Smit, G. S. A. (2021). Worldwide vaccination willingness for COVID-19: A systematic review and meta-analysis. *Vaccines*, 9(10), Article 1071. https://doi.org/10.3390/vaccines9101071
- Nguyen, L. H., Joshi, A. D., Drew, D. A., Merino, J., Ma, W., Lo, C.-H., Kwon, S., Wang, K., Graham, M. S., Polidori, L., Menni, C., Sudre, C. H., Anyane-Yeboa, A., Astley, C. M., Warner, E. T., Hu, C. Y., Selvachandran, S., Davies, R., Nash, D. & COPE Consortium. (2022). Self-reported COVID-19 vaccine hesitancy and uptake among participants from different racial and ethnic groups in the United States and United Kingdom. *Nature Communications*, *13*(1), Article 636. https://doi.org/10 .1038/s41467-022-28200-3
- Oxford Analytica. (2020). Honduras drug claims compound COVID-19 concerns Expert Briefings. https://doi.org/10.1108/OXAN-DB252887
- Paschoalotto, M. A. C., Costa, E. P. P. A., Almeida, S. V., Cima, J., Costa, J. G., Santos, J. V., Barros, P. P., Passador, C. S., & Passador, J. L. (2021). Running away from the jab: Factors associated with COVID-19 vaccine hesitancy in Brazil. *Revista de Saúde Pública*, 55, Article 97. https:// doi.org/10.11606/s1518-8787.2021055003903
- Recio-Román, A., Recio-Menéndez, M., & Román-González, M. V. (2021). Vaccine hesitancy and political populism. An invariant cross-European perspective. *International Journal of Environmental Research and Public Health*, 18(24), Article 12953. https://doi.org/10.3390/ ijerph182412953
- Roberts, H. A., Clark, D. A., Kalina, C., Sherman, C., Brislin, S., Heitzeg, M. M., & Hicks, B. M. (2022). To vax or not to vax: Predictors of anti-vax attitudes and COVID-19 vaccine hesitancy prior to widespread vaccine availability. *PLoS ONE*, *17*(2), Article e0264019. https://doi.org/10.1371/journal.pone.0264019
- Roshchina, Y., Roshchin, S., & Rozhkova, K. (2022). Determinants of COVID-19 vaccine hesitancy and resistance in Russia. *Vaccine*, 40(39), 5739–5747. https://doi.org/10.1016/j.vaccine.2022.08.042
- Rouder, J. N., & Morey, R. D. (2012). Default Bayes factors for model selection in regression. *Multivariate Behavioral Research*, 47(6), 877–903. https://doi.org/10.1080/00273171.2012.734737
- Rozek, L., Jones, P., Menon, A., Hicken, A., Apsley, S., & King, E. (2021). Understanding vaccine hesitancy in the context of COVID-19: The role of trust and confidence in a seventeen-country survey. *International Journal* of Public Health, 66, Article 636255. https://doi.org/10.3389/ijph.2021 .636255
- Runde, D. F. (2021). Vaccine diplomacy in Latin America and the Caribbean: The importance of U.S. engagement. Center for Strategic and International Studies (CSIS). http://www.jstor.org/stable/resrep37722
- Rutjens, B. T., van der Linden, S., van der Lee, R., & Zarzeczna, N. (2021). A group processes approach to antiscience beliefs and endorsement of "alternative facts". *Group Processes & Intergroup Relations*, 24(4), 513–517. https://doi.org/10.1177/13684302211009708

- Savoia, E., Piltch-Loeb, R., Goldberg, B., Miller-Idriss, C., Hughes, B., Montrond, A., Kayyem, J., & Testa, M. A. (2021). Predictors of COVID-19 vaccine hesitancy: Socio-demographics, co-morbidity, and past experience of racial discrimination. *Vaccines*, 9(7), Article 767. https://doi.org/10.3390/vaccines9070767
- Sorell, T., & Butler, J. (2022). The politics of Covid vaccine hesitancy and opposition. *The Political Quarterly*, 93(2), 347–351. https://doi.org/10 .1111/1467-923X.13134
- Thaker, J. (2021). The persistence of vaccine hesitancy: COVID-19 vaccination intention in New Zealand. *Journal of Health Communication*, 26(2), 104–111. https://doi.org/10.1080/10810730.2021.1899346
- The World Bank. (2022). *The World Bank in Honduras*. https://www .worldbank.org/en/country/honduras/overview#1
- Thoemmes, F. (2015). Reversing arrows in mediation models does not distinguish plausible models. *Basic and Applied Social Psychology*, 37(4), 226– 234. https://doi.org/10.1080/01973533.2015.1049351
- Uscinski, J. E., Enders, A. M., Klofstad, C., Seelig, M., Funchion, J., Everett, C., Wuchty, S., Premaratne, K., & Murthi, M. (2020). Why do people believe Covid-19 conspiracy theories [Special issue]? *Harvard Kennedy School Misinformation Review*. https://doi.org/10.37016/mr-2020-015
- Uscinski, J. E., Klofstad, C., & Atkinson, M. D. (2016). What drives conspiratorial beliefs? The role of informational cues and predispositions. *Political Research Quarterly*, 69(1), 57–71. https://doi.org/10.1177/ 1065912915621621
- Vadlamannati, K. C., Rodrigues Vieira, V., & Song, T. (2022). Calling the shots through health diplomacy: China's Worldwide distribution of anti-Covid vaccines and the international order. SSRN Electronic Journal. https://doi.org/10.2139/ssrn.4099064
- van der Linden, S. (2015). The conspiracy-effect: Exposure to conspiracy theories (about global warming) decreases prosocial behavior and science acceptance. *Personality and Individual Differences*, 87, 171–173. https:// doi.org/10.1016/j.paid.2015.07.045
- Yamada, Y., Ćepulić, D.-B., Coll-Martín, T., Debove, S., Gautreau, G., Han, H., Rasmussen, J., Tran, T. P., Travaglino, G. A., Lieberoth, A., & COVIDiSTRESS Global Survey Consortium. (2021). Covidistress Global Survey dataset on psychological and behavioural consequences of the COVID-19 Outbreak. *Scientific Data*, 8(1), Article 3. https:// doi.org/10.1038/s41597-020-00784-9
- Yousuf, H., van der Linden, S., Bredius, L., Ted van Essen, G. A., Sweep, G., Preminger, Z., van Gorp, E., Scherder, E., Narula, J., & Hofstra, L. (2021). A media intervention applying debunking versus non-debunking content to combat vaccine misinformation in elderly in the Netherlands: A digital randomised trial. *EClinicalMedicine*, 35, Article 100881. https://doi.org/ 10.1016/j.eclinm.2021.100881

Received July 13, 2022 Revision received December 1, 2022 Accepted December 8, 2022 ■