


## Ten Covid Commandments

Tomáš Fürst

### Global pandemic of a loss of common sense

Truth is incontrovertible. Panic may resent it. Ignorance may deride it. Malice may distort it. But in the end, there it is.

Winston Churchill



### 1. The origin of the virus is unclear

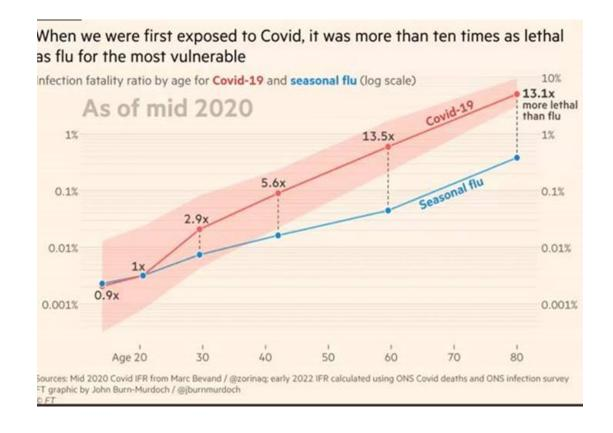


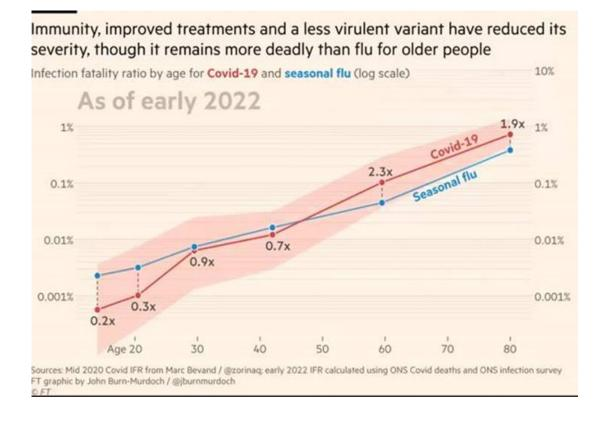
The SARS-CoV-2 virus may have passed from an animal to a man, but it also may have escaped from a lab, where it was being modified by more or less natural means.

- Vanity Fair article <u>article</u> (06/2021)
- Celebrated Lancet <u>article</u> from March 2020 in which 27 prominent virologists refuse "conspiration theories"
- Finding of the <u>Congress Committee</u> from October 2022: The virus most probably comes from a laboratory by research accident.
- In January 2023, WHO <u>abandoned</u> the inquiry about the virus origin

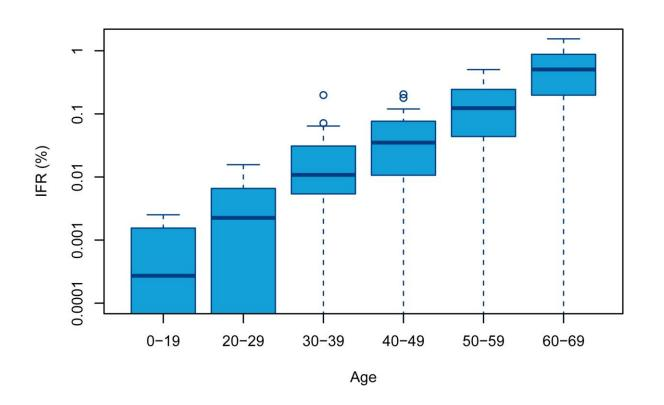
# 2. Infection Fatality Rate of COVID-19 is comparable to seasonal flu

- Covid poses risk mainly for old/sick people
- <u>IFR</u> in western societies = approximately 0.5%
- Mean age of deceased with COVID in western societies exceeded 80 years





#### Latest IFR estimate





Environmental Research

Volume 216, Part 3, 1 January 2023, 114655



Age-stratified infection fatality rate of COVID-19 in the non-elderly population

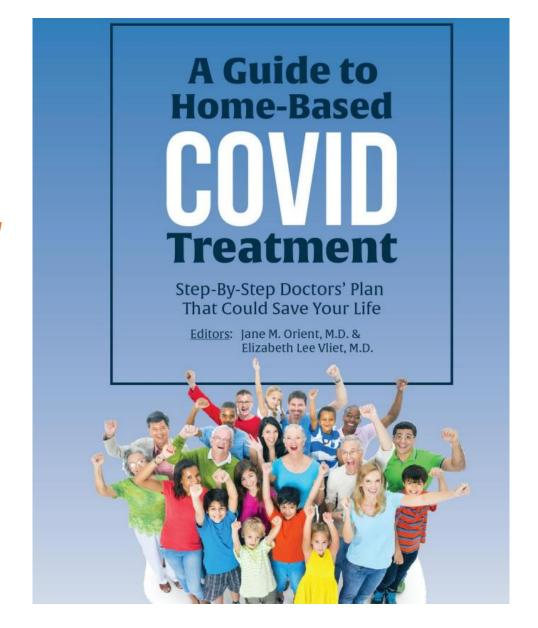
Angelo Maria Pezzullo <sup>a b</sup>, Cathrine Axfors <sup>a</sup>, Despina G. Contopoulos-Ioannidis <sup>a c</sup>, Alexandre Apostolatos <sup>a d</sup>, John P.A. Ioannidis <sup>a e</sup>

### 3. COVID does not represent significant risk for kids

- Worldwide number of PCR+ patients under 10 years <u>reaches</u> approx. 8 thousand
- Millions of kids <u>die</u> of malnutrition each year
- In Czech Republic, 11 kids under 15 years died with COVID in the past 3 years
- Each year, about 450 kids of this age die

## 4. Covid is preventable and treatable

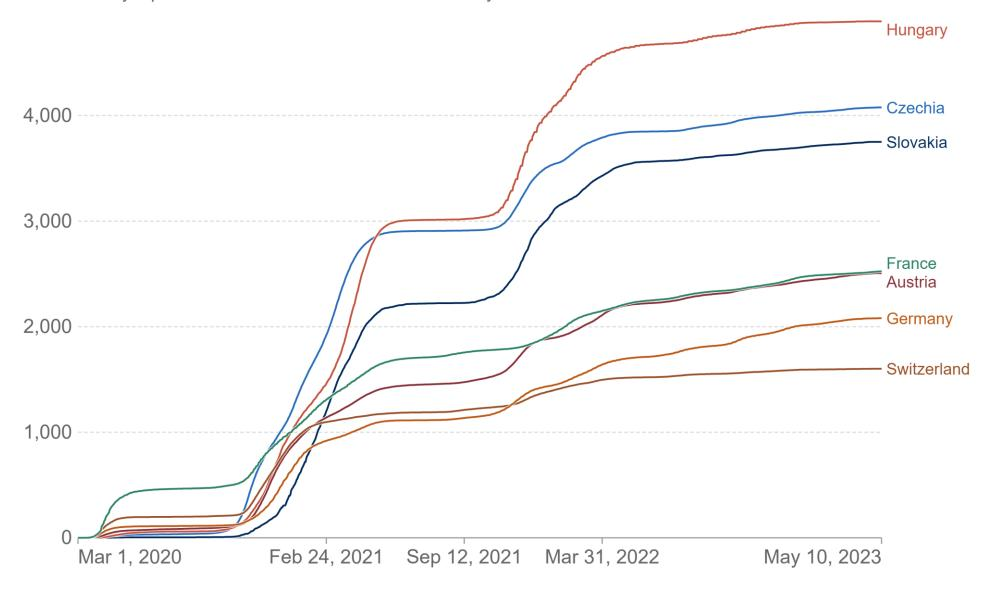
- "Do not come to see me, go to bed, take tylenol and if you can't breathe, call 911"
- Vitamin D + zinc (Radan Gocal)
- Hydratation and calming down
- Oxymetry and regular monitoring
- Corticosteroids
- Montelucast (Vojta Thon)
- Monoclonal antibodies, reconvalescent plasma
- Anticoagulation! (Jiří Beran)
- <u>Ivermectin</u>, Isoprinosine, <u>Hydroxychloroquine</u>, ...



#### Cumulative confirmed COVID-19 deaths per million people



Due to varying protocols and challenges in the attribution of the cause of death, the number of confirmed deaths may not accurately represent the true number of deaths caused by COVID-19.



### 5. School closures are counter productive

- <u>Japanese study</u>: Nature Medicine no evidence that school closures reduce the spread ...
- Very robust Swedish <u>study</u> in PNAS
- Disinformation by Czech UZIS that we <u>refuted</u> (next slide)
- Czech schools were closed for longest time in Europe
- UNESCO cites a long list of school closure adverse effects
- Scott Adams <u>reports</u> that a quarter of US high school students considered suicide, drug abuse doubled, self-harm tripled. Half of young people report being nervous from any social interaction.
- University of Chicago <u>estimates</u> losses in the order of tenths of GDP
- OECD report estimates economic losses in the USA in tens of trillions dollars (10<sup>12</sup>)
- Complete lack of EBM evidence, no RCTs!

#### Identifikovaná ohniska nákazy COVID-19







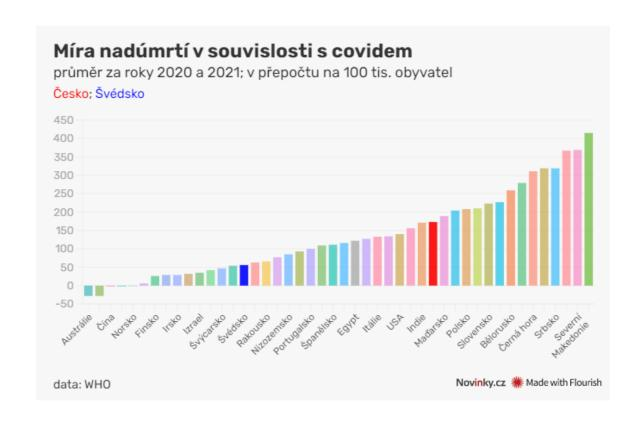
#### Celkový přehled za období 05/2020 – 03/2021 k 28. 3.



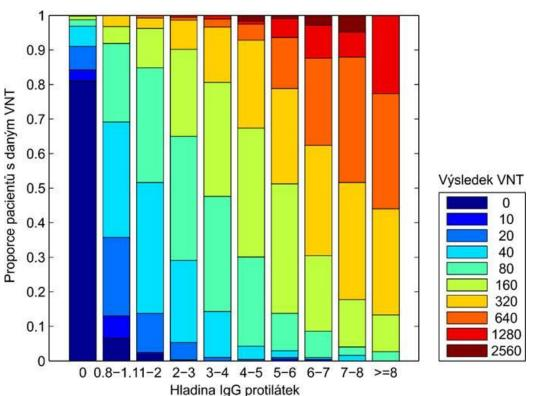
Zdroj: Covid Forms - Události

# 6. Lockdowns and masks do little to stop the spread

- <u>Danish experiment:</u> The mink farm disaster, 7 versus 4 districts comparison
- Interactive infographic of WHO (May 2022)
- The Chinese experience
- The Australian experience
- The Swedish experience
- Masks do not work: The Cochrane study

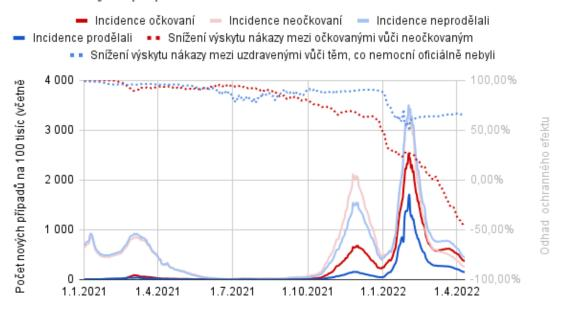


# 7. Natural immunity works very well



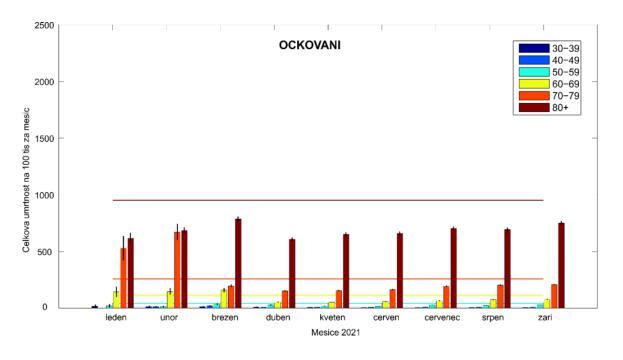
- Post-infection immunity provides high and long-term protection against re-infection, severe course and death:
   The Lancet meta-study
- Our own studies from 2020
- Unexplainable denial of natural immunity by the authorities
- Vaccination of the reconvalescent makes no sense (and never did)

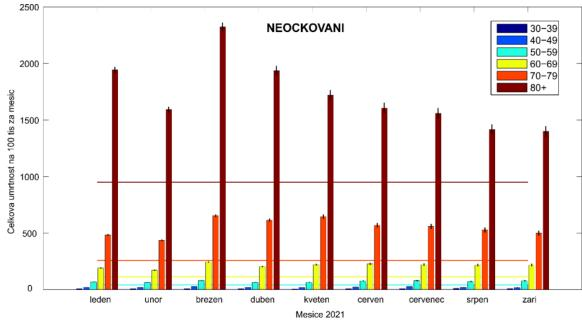




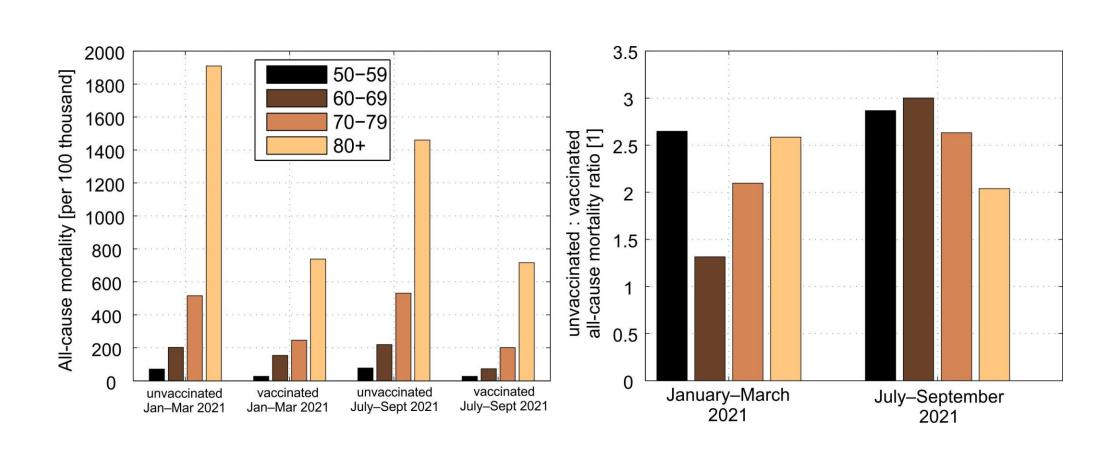
# 8. Population wide vaccination by mRNA technology was not rational

- EBM: risk—benefit analysis
- Vaccinating children was never rational (ethical, and legal?)
- The tragedy of registration RCTs
- Vaccinating the reconvalescent never made any sense
- What is the vaccine effectiveness?



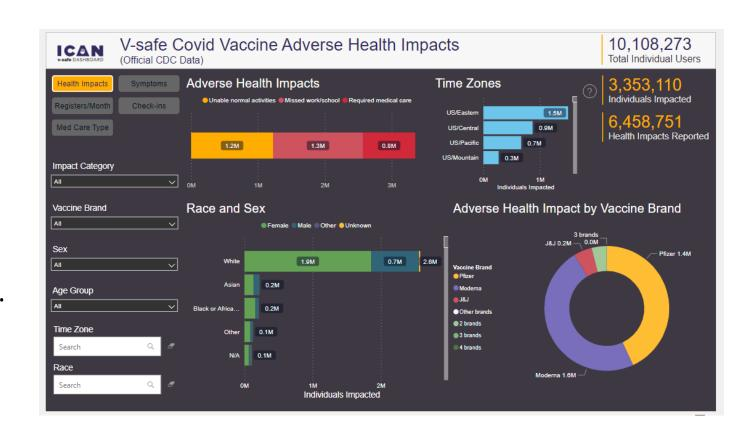


### Vaccine effectiveness in observational data?



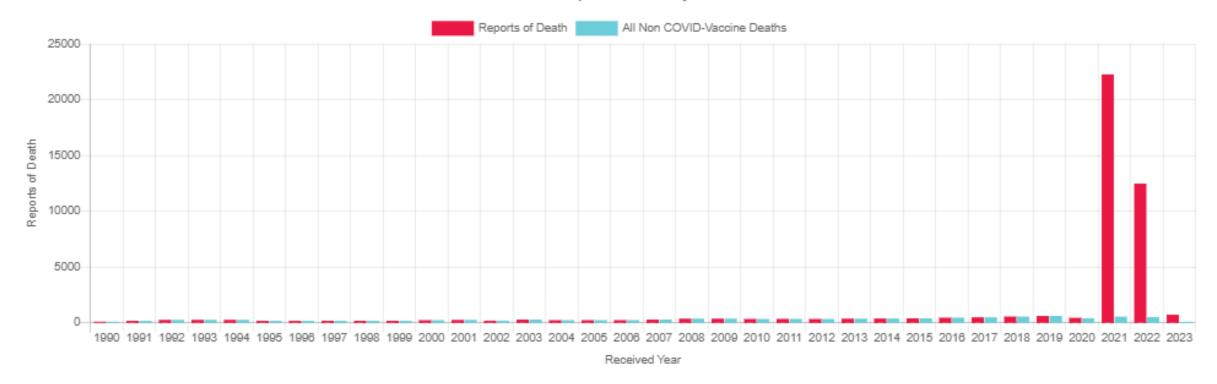
## 9. The mRNA technology is not safe

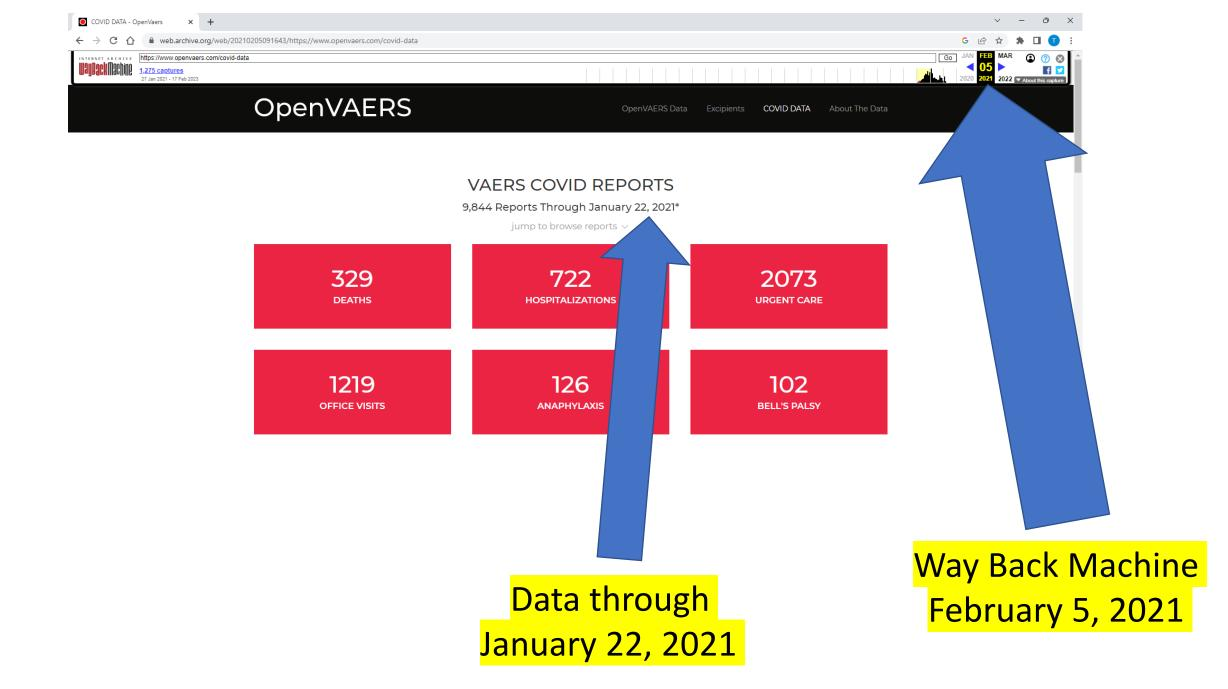
- The curse of Czech terminology AE
- The problems of registration RTCs <u>SMIS</u>, <u>BMJ</u>, <u>SMIS</u>, <u>ECHO</u>
- VAERS and SUKL
- Under-reporting factor? 42!
- Biodistribution, geno-toxicity, DNA damage repair mechanism interference, spike protein toxicity, ...



# The mRNA technology is not safe

#### All Deaths Reported to VAERS by Year





# What is causing excess mortality?

Our World in Data

EuroMoMo

Mortality by vaccination status??

The case of missing babies!

this is when
ONS stopped
reporting
all cause
deaths by
vaccine
status

#### % Excess Deaths (Non-COVID-19) by Age Group, Sex & Month (that week ended in) England

Weeks Ending 27Mar20 - 30Dec22

Source Data:- Office for Health Improvement and Disparities

		■0-24		■25-49		■50-64		■65-74		<b>■75-84</b>		<b>85</b> +	
Year *	Mont *	Females	Males	Females	Males	Females	Males	Females	Males	Females	Males	Females	Males
2020	3	-7.7%	-24.2%	-4.2%	2.5%	0.2%	-3.6%	8.4%	-1.9%	-5.6%	-0.6%	-6.4%	-1.9%
2020	4	-5.2%	-20.8%	7.4%	0.4%	12.4%	16.1%	13.5%	18.2%	25.3%	25.9%	40.5%	36.1%
2020	5	-14.0%	-12.6%	-1.6%	-2.4%	3.8%	5.0%	-1.8%	-4.1%	-0.5%	-1.7%	10.9%	0.2%
2020	6	-22.4%	-21.0%	-7.9%		-5.8%	-2.4%	-3.3%		-8.6%	-10.6%	-11.3%	-13.29
2020	7	-16.1%	-9.0%	0.9%	0.2%	-6.5%	2.6%	-3.1%	-4.8%	-7.0%	-7.4%	-9.2%	-13.99
2020	8	-1.4%	-1.7%	2.5%	5.9%	2.4%	4.1%	-5.2%	-2.5%	-0.7%	-1.2%	-2.7%	-5.4%
2020	9	-0.7%	-15.8%	6.6%	6.2%	1.6%	5.8%	0.1%	2.4%	0.4%	-0.1%	-2.2%	-1.9%
2020	10	-22.4%	-12.0%	2.7%	7.6%	4.1%	3.9%	1.0%	-3.0%	-2.5%	-4.2%	-3.8%	-4.5%
2020	11	-10.1%	-6.5%	3.9%	5.1%	1.8%	6.1%	-7.3%	-2.9%	-8.1%	-7.0%	-7.2%	-10.79
2020	12	-3.3%		5.5%	6.3%	-6.0%	3.1%	-10.3%	-11.0%	-14.9%	-16.1%	-14.9%	-17.79
2021	1	-2.6%		0.4%	-11.0%	-10.4%		-17.0%	-16.4%	-19.9%	-23.0%	-22.8%	-26.7
2021	2	-0.7%	4.6%	2.5%	-1.2%	-8.2%	-3.8%	-12.5%	-15.1%	-18.2%	-17.4%	-19.3%	-24.9
2021	3	17.8%	-2.0%	-4.3%	5.3%	-7.7%	-3.4%	-13.3%	-14.2%	-18.1%	-20.7%	-22.3%	-25.2
2021	4	-11.6%	-13.5%	2.7%	-4.9%	-5.8%	0.5%	-9.0%	-11.4%	-13.4%	-14.3%	-16.3%	-19.3
2021	5	-7.8%	8.4%	2.6%	1.3%	-5.6%	3.2%	-10.1%	-7.4%	-8.8%	-7.4%	-10.0%	-10.4
2021	6	10.1%	3.0%	-2.1%	4.9%	-0.8%	6.6%	-4.6%		-5.1%	-3.3%	-5.6%	-7.29
2021	7	-8.4%	0.7%	2.4%	3.4%	7.1%	7.2%	0.1%	2.1%	0.6%	1.7%	-0.2%	-2.0%
2021	8	-8.9%	-4.4%	0.0%	3.3%	6.0%	6.7%	5.4%	1.3%	2.6%	-0.1%	3.9%	1.2%
2021	9	-5.6%		6.8%	5.9%	8.4%	4.8%	7.9%	6.6%	6.0%	4.4%	4.1%	1.1%
2021	10	2.6%	5.9%	1.2%	12.0%	9.8%	10.2%	3.6%	3.3%	0.1%	0.9%	1.2%	-0.19
2021	11	12.9%	9.8%	1.2%	3.4%	2.3%	9.2%	6.4%	6.4%	4.5%	0.7%	5.7%	0.1%
2021	12	3.3%	5.3%	-4.2%	2.9%	6.8%	6.9%	2.0%	1.9%	0.7%	-3.8%	0.4%	-3.79
2022	1	-9.8%	-10.2%	-2.6%		-8.4%	-4.2%	-14.2%	-12.3%	-14.7%	-17.4%	-20.8%	-23.4
2022	2	4.0%	14.8%	-2.9%	-4.4%	-3.7%	3.6%	-8.1%	-5.1%	-11.5%	-13.8%	-16.0%	-18.6
2022	3	11.0%	8.3%	-6.2%	4.6%	-8.3%	3.4%	-7.4%		-9.2%	-12.0%	-14.7%	-15.2
2022	4	-27.4%	-1.4%	-5.9%		-2.0%	-3.9%	-9.0%		-8.9%	-10.8%	-9.5%	-12.1
2022	5	-9.3%	6.4%	5.4%	-4.8%	2.6%	8.9%	0.0%	1.7%	1.6%	2.3%	3.2%	1.4%
2022	6	14.5%	13.8%	14.6%	7.2%	17.4%	15.8%	8.1%	8.4%	9.5%	6.6%	8.0%	8.4%
2022	7	8.0%	5.5%	6.6%	8.6%	4.6%	11.0%	4.7%	5.5%	7.1%	2.8%	8.2%	6.9%
2022	8	9.7%	9.7%	-4.0%	10.8%	17.1%	12.5%	0.3%	7.2%	4.5%	5.6%	10.8%	4.1%
2022	9	-1.2%	11.2%	10.0%	8.2%	13.8%	16.9%	7.9%	5.2%	5.7%	6.6%	7.6%	7.5%
2022	10	3.9%	5.0%	16.9%	9.2%	11.9%	10.0%	7.4%	6.3%	6.4%	6.4%	9.1%	7.3%
2022	11	12.4%	6.2%	8.1%	12.4%	10.7%	13.3%	9.9%	6.9%	2.5%	1.9%	6.7%	1.9%
2022	12	24.9%	5.4%	6.6%	4.4%	13.7%	12.6%	6.5%	3.9%	9.7%	-0.3%	7.7%	3.7%

i wonder why...



		Sc	ale		
< -10%	< -5%	< 0%	> 0%	> 5%	>10%

# 10. Censorship of dissenting opinions was counter-productive

- What is the difference between fake-news and news?
- Robert Malone, Peter McCullough, Joe Rogan, Steve Kirsch, Joseph Mercola, ...
- Jiří Beran, Soňa Peková, Hanka Zelená, Zuzka Krátká, Vláďa Čížek, Jarek Janošek, ...
- Angelika Bazalová, Markéta Dobiášová, Martina Kociánová, Petr Bohuš, Viktor Bareš, Robin Čumpelík, ...
- Institute for Science and Freedom idea

